COMPANY CONFIDENTIAL

THE LINK SYSTEM W. Buchholz

June 11, 1956

1. Introduction

LINK is the part of the STRETCH System concerned with linking the high-speed computer to the outside world. LINK controls the operation of the input and output devices, directs the streams of information into and out of the desired memory locations, and edits the information.

In order to keep the computing speed of the STRETCH System high, the LINK System must be able to remove computed results as fast as they are produced and enter new data in their place. This is a big job on really large computing problems. It requires new high standards of performance in the LINK System as much as in the high-speed computer, but in a different way. The emphasis in LINK is on high rates of data flow and on extensive logical abilities for editing.

Editing tasks for LINK include decimal-binary conversions, code translation, error correction, and rearrangement of data. To accomplish this with adequate speed and flexibility, requires a really versatile computer as part of the LINK System.

The LINK System, as shown in Figure 1, consists of:

- a. Input-output units
- b. An input-output exchange unit
- c. A computer unit
- d. Memory units

The memory units are conventional, except that each unit has its own registers and access equipment, to be independent of the others. The memory units are time-shared with the high-speed computer and common to the rest of the STRETCH System and will not be discussed here. The remaining units will be described below.

2. Input-Output Units

In spite of the advances that have been made since the days of feeding high-speed computers at a snail's pace with paper tape, the area of input-output still remains as a serious limitation in computer performance. Many present applications are tape limited while others are hindered by the difficulty of entering or extracting data promptly, efficiently, and correctly. A third challenge exists in tying computers directly into machine processes or human activities. Present computers, with few exceptions, lack the proper facilities for real-time operation.

Most of the early effort on the LINK System will go into the development of truly advanced input-output equipment. This is an important switch in the order of doing things. We have too often been preoccupied with the niceties of the computing unit where, of course, significant progress will continue to be made; when we get around to input-output, time and interest have run out. Thus, we usually decide to adapt what input-output equipment is on the shelf.

Experience, however, has often shown what we found on the shelf to be wholly inadequate. In the next generation of data processing machines, we should expect some really spectacular progress to result from new input-output techniques.

2.1 Random-Access Memory

Random-access memory is an important ingredient of the real-time operations we are looking forward to, and we are working closely with the RAM Development Groups to provide RAM units of high performance.

2.2 High-Speed Tape

The speed and hence the feasibility of many important applications is directly dependent on the speed of the magnetic tapes. We have as an objective a major jump in performance over the present 727 tape units - perhaps by a factor of 100.

This is, obviously, a difficult task, but it is one which deserves our best efforts. To accomplish it, we will have to raise density, frequency, and speed to such an extent that conventional recording techniques will no longer apply. We know tape to be an imperfect medium. We cannot get the expected performance by trying to remove imperfections. Instead, we must design around them.

Two of the current steps towards higher performance are worth mentioning here. The density in present multi-track recording is held way below what is known to be achievable in single-track operation because of skew. We are planning to eliminate skew by operating each track independently of the others. This is an essential step for any improvement in tape performance. In addition, we are expecting to operate at such high densities that a substantial number of errors would be unavoidable with present techniques. Error correction will be used not only to overcome these errors, but to increase tape reliability beyond present standards.

2.3 Document Reader

The entry of source documents is one of the serious weaknesses of present equipment. Both the need for character sensing and its feasibility have been amply demonstrated. Hence, we are looking ahead to widespread machine reading of paper documents, including printed, typed, and hand-lettered alphabets.

It must be recognized, however, that it will not be possible to place close restrictions on the type, style, and arrangement of paper documents in the way we have for punched cards. We expect to lean heavily on the programming ability of the LINK computer to cope with these variations and to edit the data.

2.4 Printer

Besides conventional direct-output printers, the LINK System will be provided with an electronic film printer, both for high-speed printing and for graph plotting.

2.5 Direct-Action Equipment

The term, Direct-Action Equipment, is intended to cover the large variety of equipment needed for two-way communication directly with the outside world. This includes keyboards, typewriters, visual displays, data transmission links, telemetering equipment, analog-digital converters, and similar equipment, which can be located at remote spots throughout the operating areas. It is visualized that hundreds of such units may need to communicate with the central system on a time-sharing basis. In addition, we expect to accommodate speech recognition as it is developed.

2.6 Auxiliary Equipment

There is, of course, a need to communicate also with existing data processing installations. For this purpose, we will provide punched card, magnetic tape, and paper tape equipment of present design.

Stretch Memo No. 39C

But because of the inadequacy and low performance of that equipment, we do not expect to rely on it extensively.

LINK Exchange

3.

The LINK Exchange takes care of switching the various inputoutput units to the core memory, under control of either the computer or external signals. The Exchange contains no buffer storage in the usual sense. Information flows right through the unit into and out of memory which then acts as the buffer.

Several of the high-speed units and many of the low-speed units, may be connected to the system at one time. The Exchange may be visualized as an electronic telephone exchange. Any inputoutput unit may seek access to one of several parallel channels. Only if all are busy, will a unit have to wait. Enough channels will be provided to take care of normal loads without undue delay.

The Exchange will be described in more detail in the next talk.

4. The LINK Computer

Table I shows the basic characteristics of the LINK Computer. Basically, it is a serial computer with stored program control, including variable field length, similar in many respects to the 705. It is, however, a much faster computer.

5. Real-Time Operation

Real-time operation is perhaps the key to the LINK System. It is important to obtaining a high overall performance.

We cannot continue to let a large computer rest idle while tapes are spacing over gaps, paper is being changed in a printer, or the operator is loading a new problem. The LINK System will be able to time-share several diverse operations such as sorting, data transmission, interrogation, and computation. Simultaneous conversion of documents to tape or delayed printing from tape can be done efficiently via the main computer which can bring to bear its full programming ability for editing at appropriate intervals of time. High-speed tape and RAM units will be able to cut in at their own natural speeds. All of this requires computing in "real-time". The real-time control of external processes is then a natural extension of the system, which will permit us to tackle entirely new applications.

6. Editing

The importance of machine editing has not been fully appreciated in the past. Without adequate editing, it is entirely possible for errors in the data to nullify much of the value of a data processing installation. To be sure, much of the responsibility for this rests on inadequate methods. But the equipment now available is really not very good at editing.

With real-time operation, the demands on editing will increase greatly. Just try to visualize the possible effect of a number of human operators being able to dial into a central data processing system and enter or extract data at will. The system will quickly break down unless there is a computer capable of erecting an efficient barrier against incorrect or unauthorized interference, by proper editing.

7. Shift Matrix

The LINK Computer will be different in a number of important respects, especially from computers not designed for commercial applications. Most important, from the point of view of editing, will be the ability to handle any characters or digits, from 1 to 6 bits long.

Figure 2 shows the Shift Matrix to be used to convert a 60-bit word, coming from Memory in parallel, into characters, or "bytes" as we have called them, to be sent to the Adder serially. The 60 bits are dumped into magnetic cores on six different levels. Thus, if a 1 comes out of position 9, it appears in all six cores underneath. Pulsing any diagonal line will send the six bits stored along that line to the Adder. The Adder may accept all or only some of the bits.

Assume that it is desired to operate on 4 bit decimal digits, starting at the right. The O-diagonal is pulsed first, sending out the six bits 0 to 5, of which the Adder accepts only the first four (0-3). Bits 4 and 5 are ignored. Next, the 4 diagonal is pulsed. This sends out bits 4 to 9, of which the last two are again ignored, and so on. It is just as easy to use all six bits in alphanumeric work, or to handle bytes of only one bit for logical analysis, or to offset the bytes by any number of bits. All this can be done by pulsing the appropriate shift diagonals. An analogous matrix arrangement is used to change from serial to parallel operation at the output (_________) of the adder.

In conjunction with a flexible code translation scheme, the shift matrix will finally resolve an old, old question: What should the character code be? Lo and behold, LINK will handle them all.

8. Performance

The subject of editing in real-time naturally leads to the question of performance. The LINK System must be able to perform an extensive editing operation in the few seconds waiting time which might be permitted for a transaction. If this does not sound like a job for a high-speed computer, just add the requirement of handling the inevitable peak loads and of accepting transactions in random order where each class of transactions may require a different program. Compared to this, batch processing will seem simple.

In spite of its serial nature, the LINK Computer will be quite fast. The development of 10 megapulse transistor circuits and 2 microsecond memories will permit speeds in excess of the 704 speed, even with quite a simple organization. Thus, with sequential access to instructions and data, an Add instruction will take only 4 microseconds, compared to 24 in the Type 704. (See Figure 3). This will be further enhanced by improvements in the logical structure and the ability of using several independent memory units. Thus, a speed factor of 10 over the present 704, with even more flexible data handling ability than the 705, might characterize the LINK computer.

The addition of high-speed tapes and RAM's will provide another large step in performance for LINK. To go beyond this, it will be possible to interconnect several LINK computers and to add faster memories so as to bridge the gap between a single LINK System and a complete senior STRETCH System.

9. Reliability

Reliability is a must for real-time operation and high net performance, but it is fully as important to reduce the servicing time and cost. Our goal is unattended operation over extended periods.

10. Summary

To summarize, we have seen that LINK is a full-fledged computer system playing the vital role of keeping information flowing into and out of the senior STRETCH System.

As a natural by-product of Project STRETCH, we may expect LINK to be a powerful computer in its own right. LINK alone will be, perhaps, ten times faster than the 704 in technical computing, and it will far exceed the 705 or any known competitive machine in the commercial area. LINK should thus be able to replace the present 704 and 705 line in all respects.

In this age of rapid technological development, IBM will need to take big steps such as these to keep the lead in the computer industry.

gmp

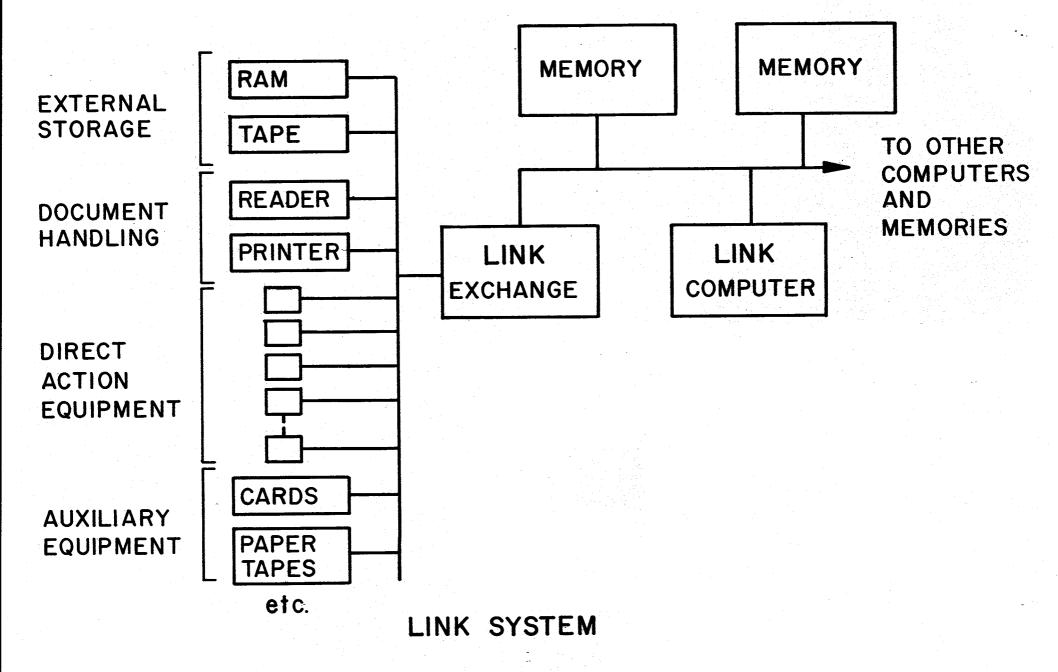
TABLE I

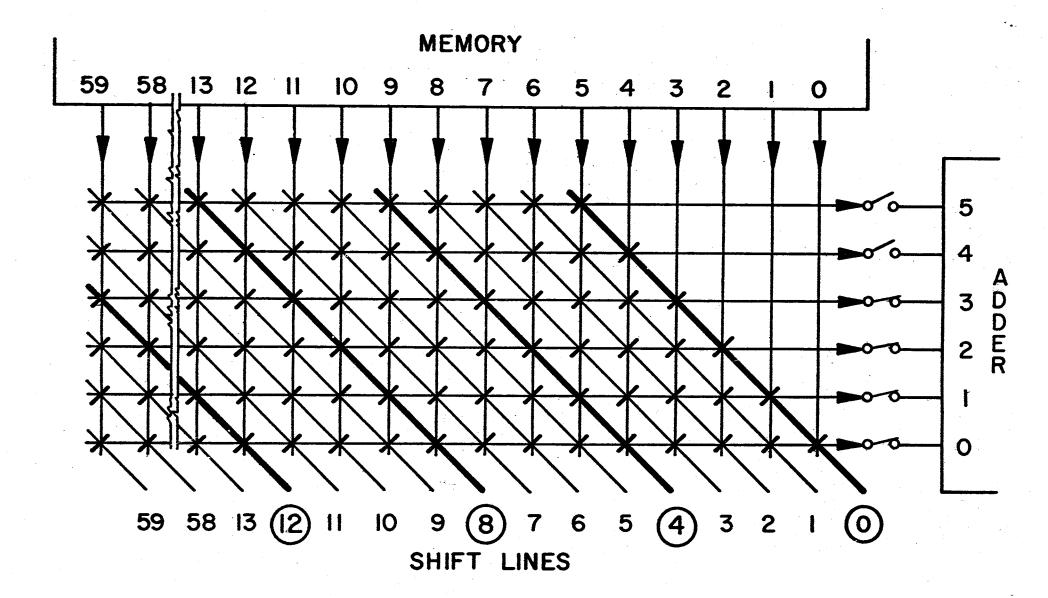
LINK COMPUTER CHARACTERISTICS

Binary, decimal, and alphanumeric modes of operation Serial operation: 1, 4, or 6 bits at a time Arithmetic speed: 0.1 µsec. per decimal digit Variable field length Flexible code translation Stored program control Indexing (address modification and loop control) Floating point operations Binary logical operations Stored-program selectors Input-output buffering in memory Time-sharing of many input-output units



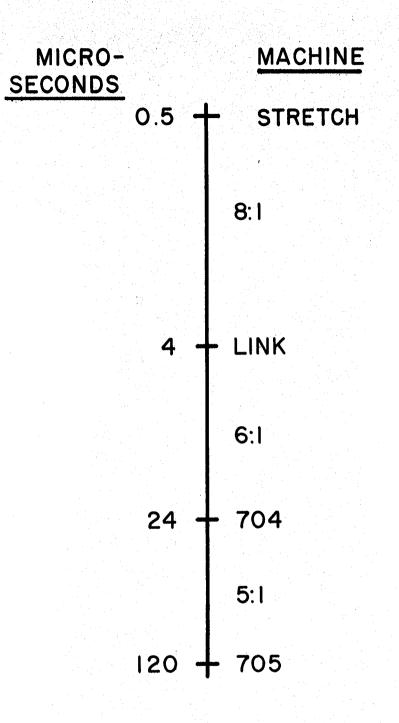
۰-,





LINK SHIFT MATRIX

Stretch Memo No. 39C



ADD SPEED RATIOS

Stretch Memo No. 39C